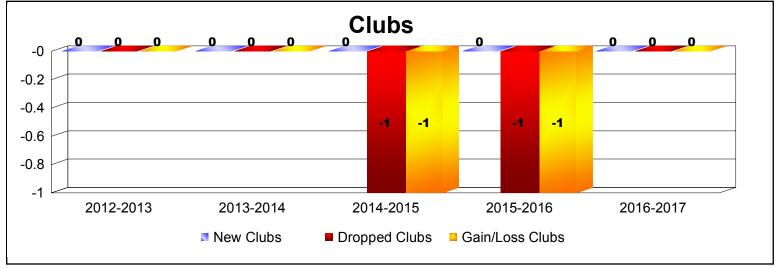
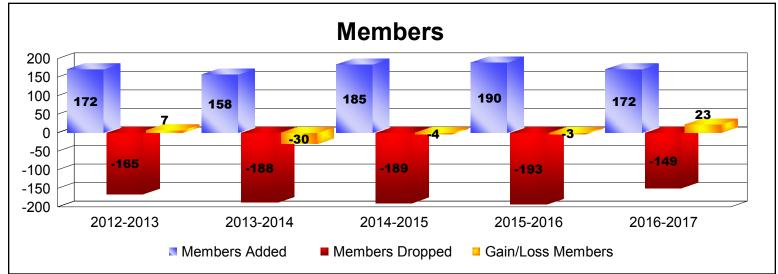
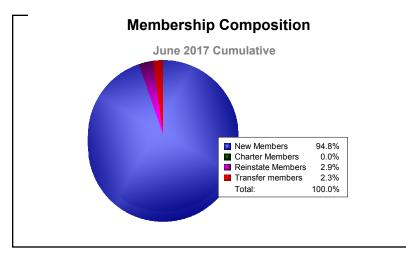
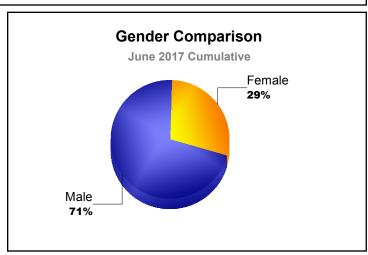
District 27 E1 As of June 2017 Cumulative

Year	New Clubs	Dropped Clubs	Gain/ Loss Clubs	New Members	Charter Members	Reinstate Members	Transfer Members	Total Member Added	Total Members Dropped	Gain/ Loss Members
2012-2013	0	0	0	156	0	11	5	172	-165	7
2013-2014	0	0	0	142	0	11	5	158	-188	-30
2014-2015	0	-1	-1	165	1	9	10	185	-189	-4
2015-2016	0	-1	-1	172	2	6	10	190	-193	-3
2016-2017	0	0	0	163	0	5	4	172	-149	23
Average	0	0	0	160	1	8	7	175	-177	-1









MBR0065 Page 1 of 1 7/21/2017 12:48:46PM